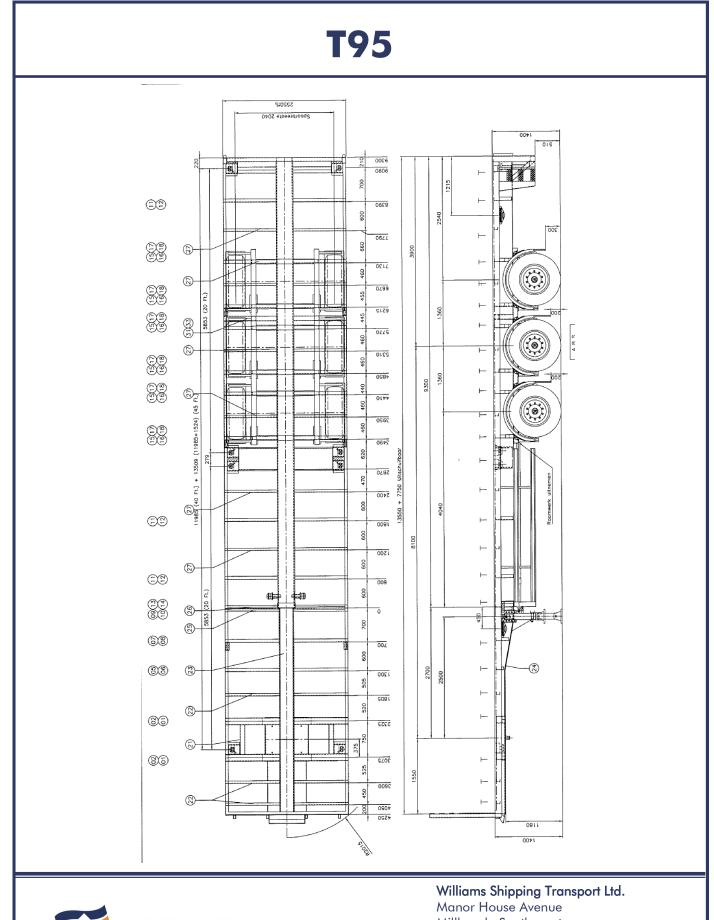
Fleet Number: Type of trailer: Manufacturer: Model: Year of manufacturer:	T95 Extending Flat Broshuis 3 AOU 14 22 2002
Bed deck length: Bed deck extended (maximum) length: Bed deck height from ground:	13.55m 21.30m 1.40m
Kingpin depth: Maximum kingpin load:	1.55m 16000kgs
Axle weights (C & U):	8000kgs
Tyre size:	385 / 65 R 22.5
Unladen weight:	8180kgs
Additional equipment available / fitted:	Twistlocks for 2 x 20' Twistlocks for 1 x 40'

For detailed information in respect of weights and measurement please consult the attached manufacturers drawing.



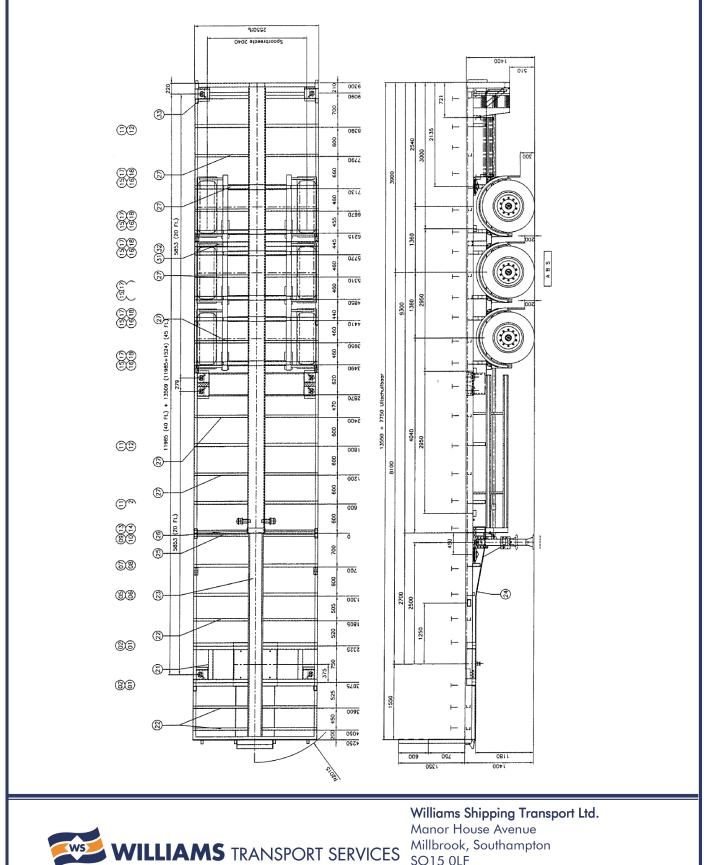


WILLIAMS TRANSPORT SERVICES

Fleet Number: Type of trailer: Manufacturer: Model: Year of manufacturer:	T100 Extending flat Broshuis 3 AOU 14 22 2005
Bed deck length: Bed deck extended (maximum) length: Bed deck height from ground:	13.55m 21.30m 1.40m
Kingpin depth: Maximum kingpin load:	1.55m 16000kgs
Axle weights (C & U):	8000kgs
Tyre size:	385 / 65 R 22.5
Unladen weight:	8120kgs
Additional equipment fitted :	Pipe Irons Twistlocks for 2 x 20' Twistlocks for 1 x 40'

For detailed information in respect of weights and measurement please consult the attached manufacturers drawing.



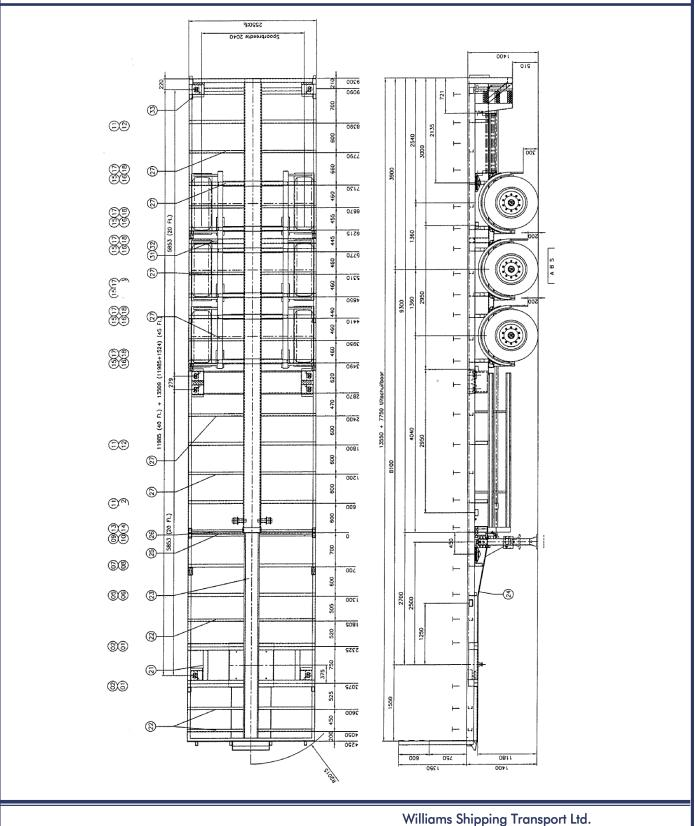


Millbrook, Southampton SO15 0LF Tel: 02380 701314 E-mail: transport@williams-shipping.co.uk

Fleet Number: Type of trailer: Manufacturer: Model: Year of manufacturer:	T101 Extending flat Broshuis 3 AOU 14 22 2005
Bed deck length: Bed deck extended (maximum) length: Bed deck height from ground:	13.55m 21.30m 1.40m
Kingpin depth: Maximum kingpin load:	1.55m 16000kgs
Axle weights (C & U):	8000kgs
Tyre size:	385 / 65 R 22.5
Unladen weight:	8120kgs
Additional equipment available / fitted :	Pipe Irons Twistlocks for 2 x 20' Twistlocks for 1 x 40'

For detailed information in respect of weights and measurement please consult the attached manufacturers drawing.





WILLIAMS TRANSPORT SERVICES

Fleet Number: Type of trailer: Manufacturer: Model: Year of manufacturer:	T117 Extending flat Nooteboom—Floor FLUO—18—27F1 2007
Bed deck length: Bed deck extended (maximum) length: Bed deck height from ground:	13.36m 21.01m 1.44m
Kingpin depth: Maximum kingpin load:	1.412m 18000kgs
Axle weights (C & U):	9000kgs
Tyre size:	385 / 65 R 22.5
Unladen weight:	8800kgs
Additional equipment available / fitted :	Pipe Irons Twistlocks for 2 x 20' Twistlocks for 1 x 40' Self tracking rear axle Spare tyre on carrier

For detailed information in respect of weights and measurement please consult the attached manufacturers drawing.



T117 212 1000 1200 1250 3900 57 Dez min.6740-max.14390 min.13150-max -11 © (: x.20800 1310 \bigcirc 1310 0 2590 0.00 1440 2520 Williams Shipping Transport Ltd. Manor House Avenue

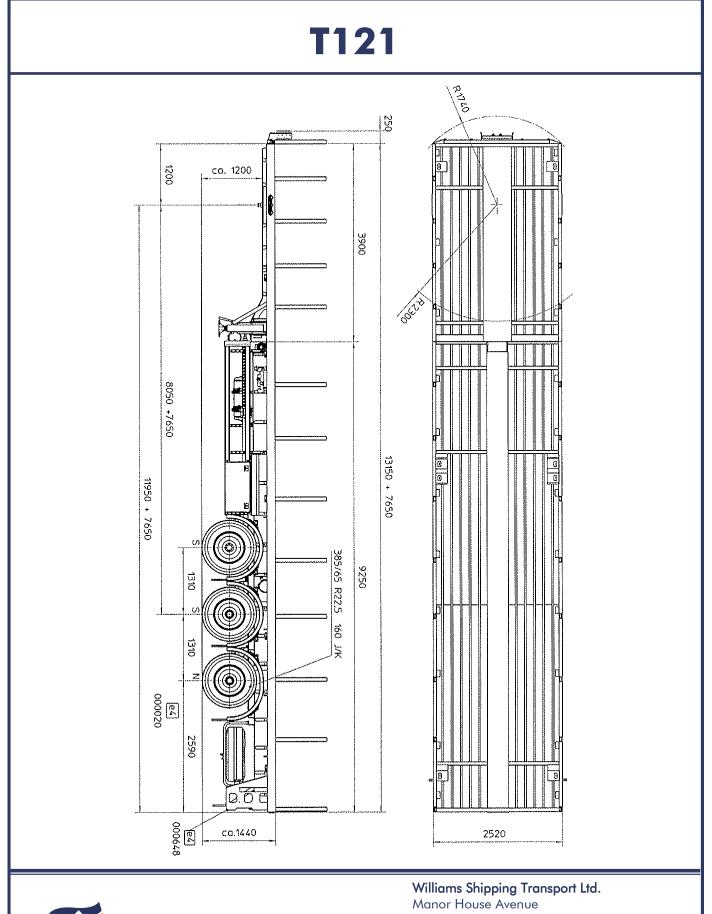
WILLIAMS TRANSPORT SERVICES

Manor House Avenue Millbrook, Southampton SO15 0LF Tel: 02380 701314 E-mail: transport@williams-shipping.co.uk

Fleet Number: Type of trailer: Manufacturer: Model: Year of manufacturer:	T121 Extending flat Nooteboom—Floor FLUO—18—27F1 2008
Bed deck length: Bed deck extended (maximum) length: Bed deck height from ground:	13.36m 21.01m 1.44m
Kingpin depth: Maximum kingpin load:	1.412m 18000kgs
Axle weights (C & U):	9000kgs
Tyre size:	385 / 65 R 22.5
Unladen weight:	8800kgs
Additional equipment available / fitted :	Pipe Irons Tool box fitted to one side Twistlocks for 2 x 20' Twistlocks for 1 x 40' Self tracking rear axle Spare tyre on carrier

For detailed information in respect of weights and measurement please consult the attached manufacturers drawing.



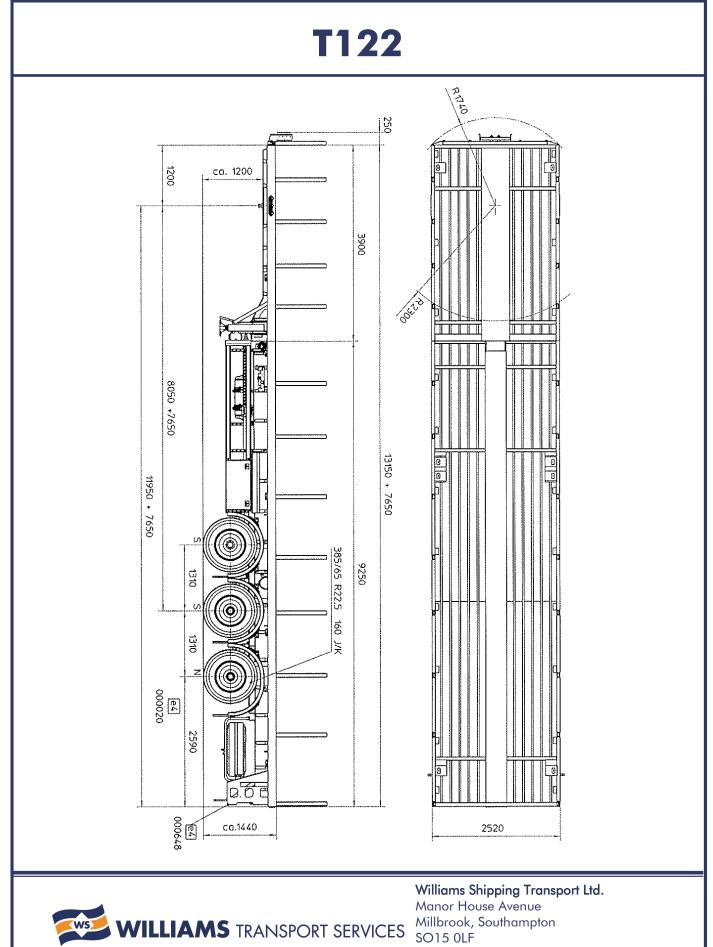


Manor House Avenue Millbrook, Southampton SO15 0LF Tel: 02380 701314 E-mail: transport@williams-shipping.co.uk

Fleet Number: Type of trailer: Manufacturer: Model: Year of manufacturer:	T122 Extending flat Nooteboom—Floor FLUO—18—27F1 2008
Bed deck length: Bed deck extended (maximum) length: Bed deck height from ground:	13.36m 21.01m 1.44m
Kingpin depth: Maximum kingpin load:	1.412m 18000kgs
Axle weights (C & U):	9000kgs
Tyre size:	385 / 65 R 22.5
Unladen weight:	8800kgs
Additional equipment fitted :	Pipe Irons Tool box fitted to one side Twistlocks for 2 x 20' Twistlocks for 1 x 40' Self tracking rear axle Spare tyre on carrier

For detailed information in respect of weights and measurement please consult the attached manufacturers drawing.





SO15 0LF Tel: 02380 701314 E-mail: transport@williams-shipping.co.uk